FY25 City Manager's Recommended Budget

May 7, 2023

City Council



Budget Development Schedule

FY25 Strategic Budget Work-session FY25 Council Work-session

Budget Public Hearing **Budget Adoption**









January 2024



FY25 Council Work-session

May 7, 2024



City Manager's Recommended Budget Presentation May 2024



FY24 Council Budget
Work-session



FY25 Budget Framework

City of Wilmington's Core Values

Vision

We aspire to be a culturally vibrant city, leading the region in economic vitality, safety & resilience so that all people can share the greater opportunity, prosperity & quality of life.



Mission

Through forward-thinking policies & responsible stewardship, we are creating a better city every day with excellent core services and quality of life for all.



Create a thriving, inclusive and affordable community of neighborhoods

A comprehensive focus on neighborhood development including policies & programs for affordable housing, enhancing community relations, & expanding equitable access to neighborhood amenities

Cultivate an environment for economic growth, job creation, and cultural vibrance

A city well-positioned to compete regionally, nationally, and globally to create jobs & business opportunities, building upon its strength as a destination for culture, arts, conventions, & recreation

Focus Areas



Achieve organizational excellence

Develop an efficient, accessible, and sustainable multi-modal transportation network and city infrastructure

The city's diverse and growing population requires transportation options that reduce congestion, enhance interconnectivity, and improve the bike/pedestrian experience. The city will continue to prioritize the building and maintenance of sustainable and resilient infrastructure

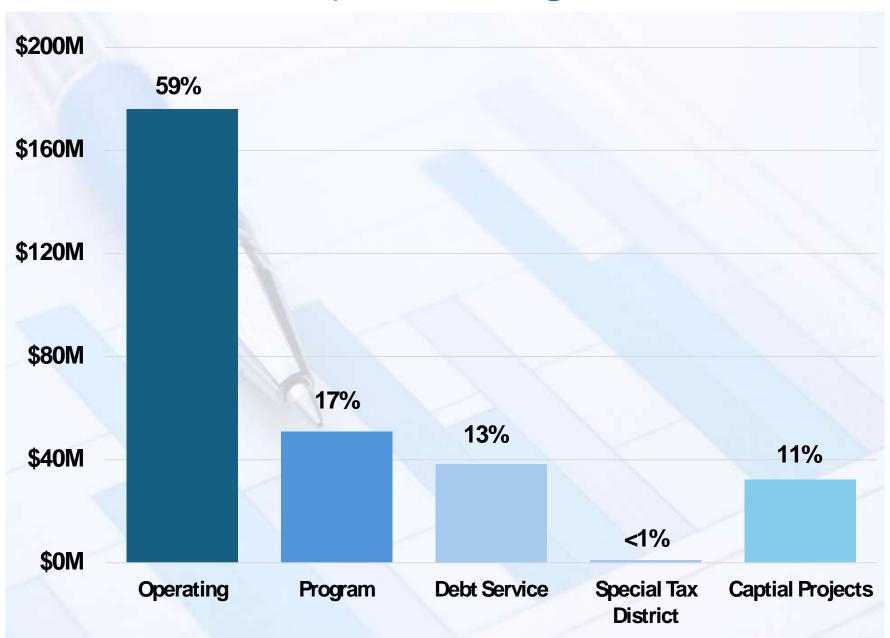
Create a safe, healthy and engaged community

An inclusive approach to public safety is essential to a growing community's quality of life, with a focus on prevention, readiness, intervention, enforcement, and support that includes collaborative partnerships & community engagement

A fiscally resilient and operationally effective government powered by high performing and knowledgeable employees equipped with the appropriate tools and resources to offer excellent, equitable and innovative customer service

FY25 Funding At-a-Glance

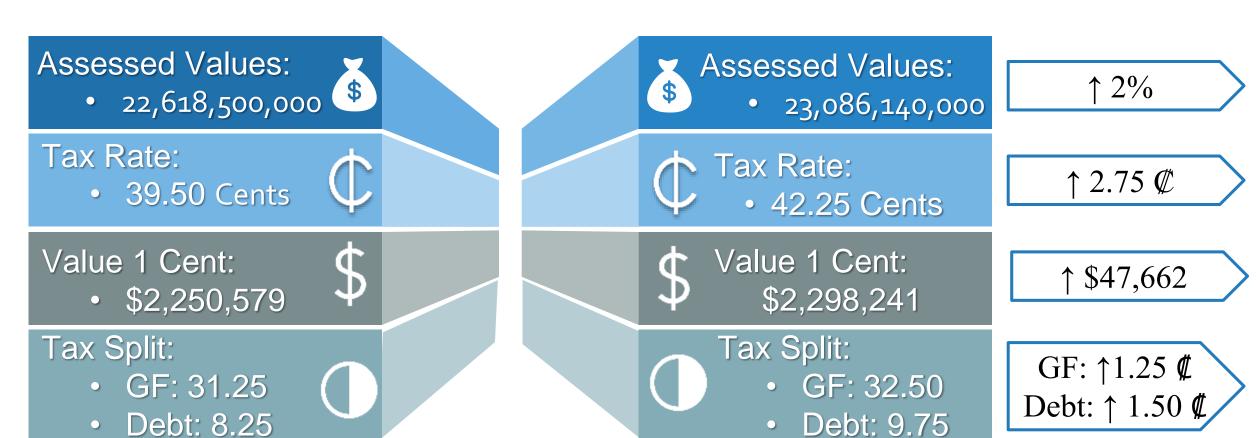
FY25 Total City-wide Budget: \$298.7M



FY25's Recommended Property Tax Adjustment

FY24 Budget

FY25 Budget



Property Tax Adjustment Impacts

Property Tax Adjustment Impact = 6.96%

Single Family Residential Median Assessed Value of \$273,800

		Tax Levy				
Tax Rate Changes	Tax Rate	Annual			Monthly	
FY24 Tax Rate	\$ 0.3950	\$	1,082	\$	90	
Tax Adjustment	\$ 0.0275	\$	<i>75</i>	\$	6	
FY25 CIP Tax Rate	\$ 0.4225	\$	1,157	\$	96	



General Fund

Assumptions and Forecast

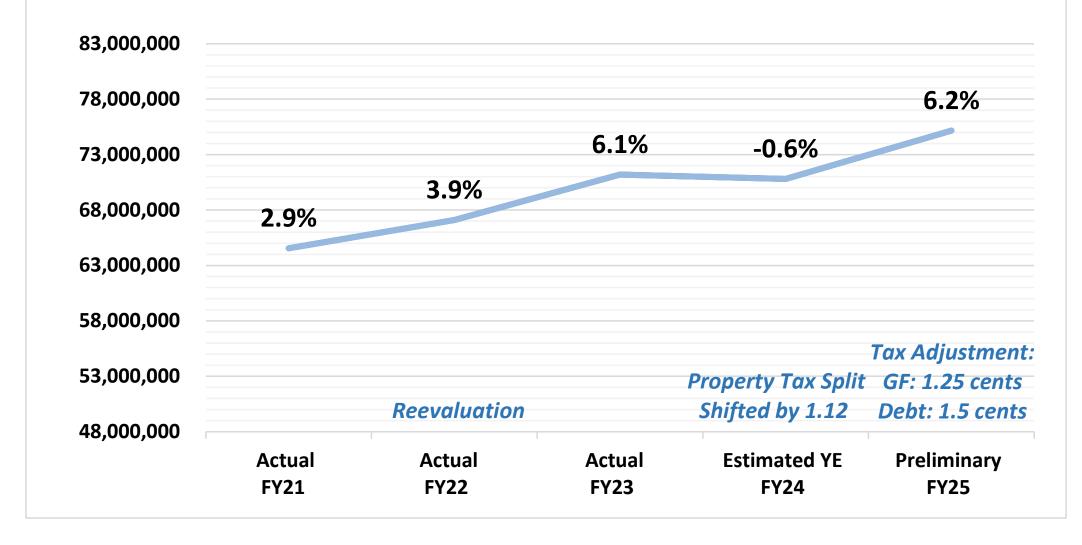




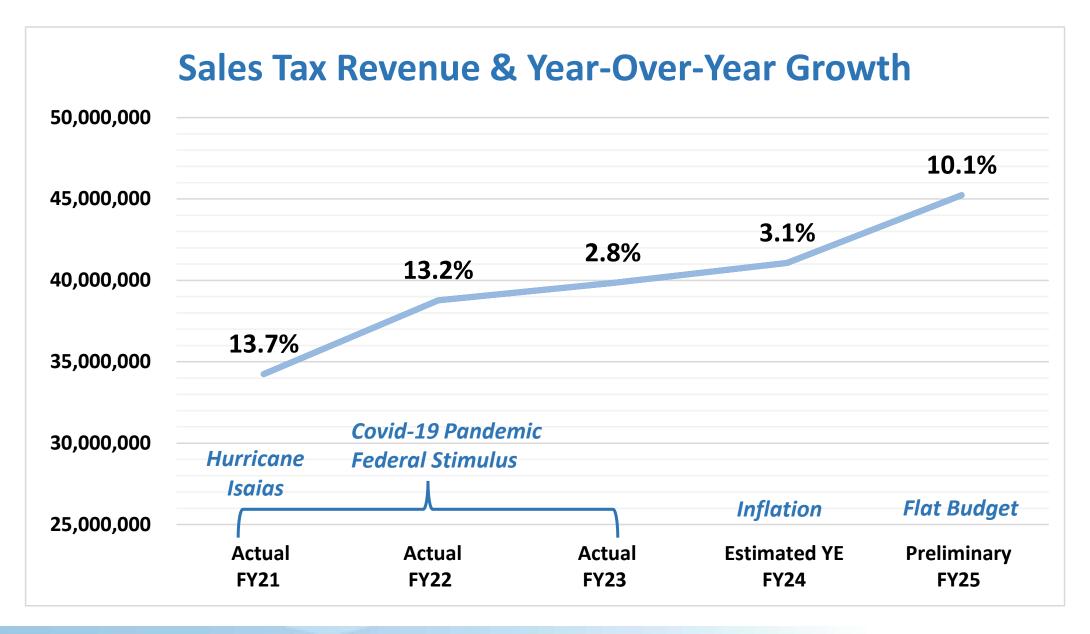
General Fund Total Revenue & YoY Growth 162,000,000 10.0% -1.2% 152,000,000 5.0% 142,000,000 6.8% 132,000,000 2.2% 122,000,000 112,000,000 102,000,000 **FY24 Adopted:** \$147.8M 92,000,000 **Actual Actual Estimated YE Preliminary** Actual **FY21 FY24 FY25 FY22 FY23**



Property Tax Revenue & Year-Over-Year Growth



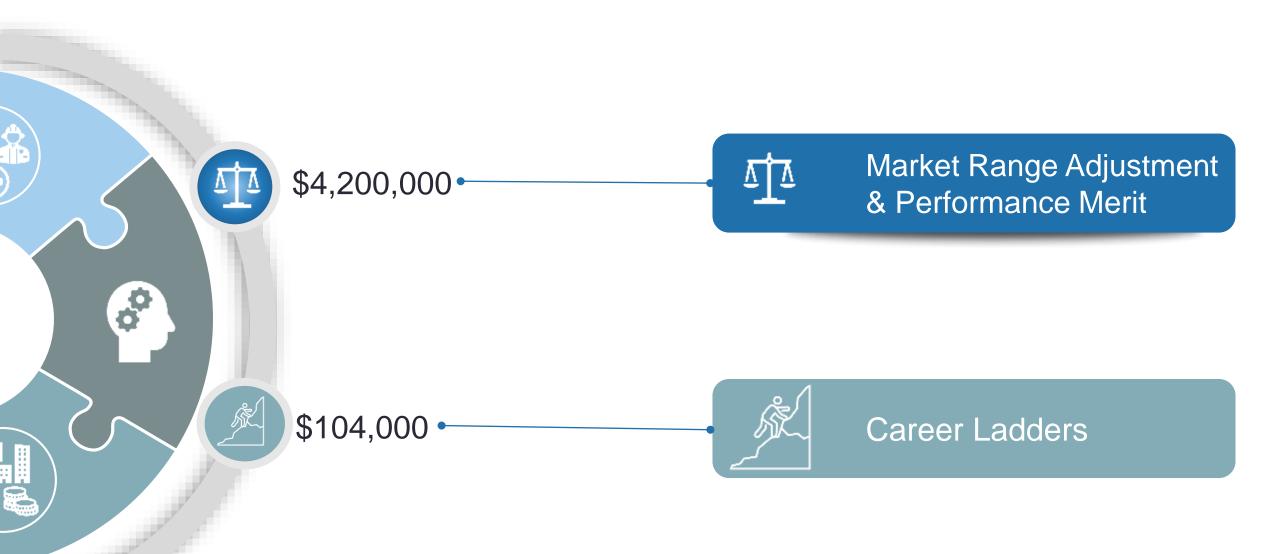









FY25 Budget Highlights: Organizational Excellence



Emphasis on Safety in City Neighborhoods



Adopted Strategic Plan

- Focus Area:

 Transportation

 Network
- Objective 2.2: Explore opportunities to improve neighborhood traffic
 - Walkability
 - Safer interactions


City Resources

- Police: Not enough resources or practical to be everywhere
- CIP: Limited funding targets key safety projects
- Traffic Calming measures: No substantial funding

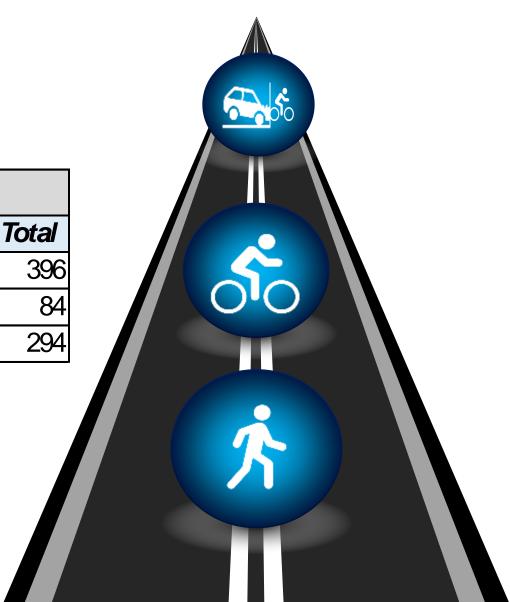
Traffic Incidents

- Impacted by number of reasons:
 - Traffic volumes& speeds
 - Weather
 - Distractions
 - Multi-model capability

Emphasis on Safety in City Neighborhoods



Total Incidents (2019-2023)							
Location	Bicyclist	Pedestrian Pedestrian	Total				
Citywide	174	222	396				
Collector Streets	40	44	84				
Local Streets	135	159	294				



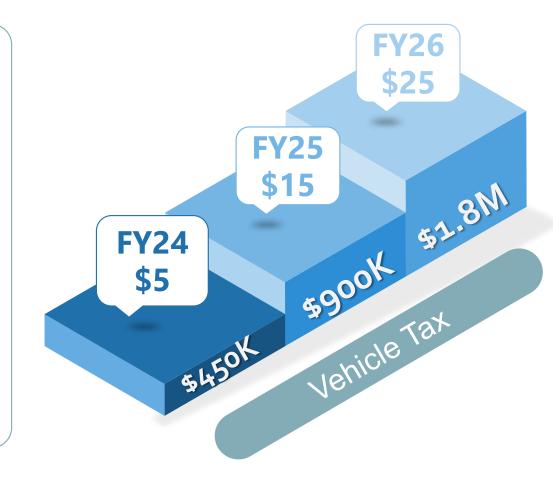
2-Year Plan: Vehicle Tax \$10 Incremental Increase Annually



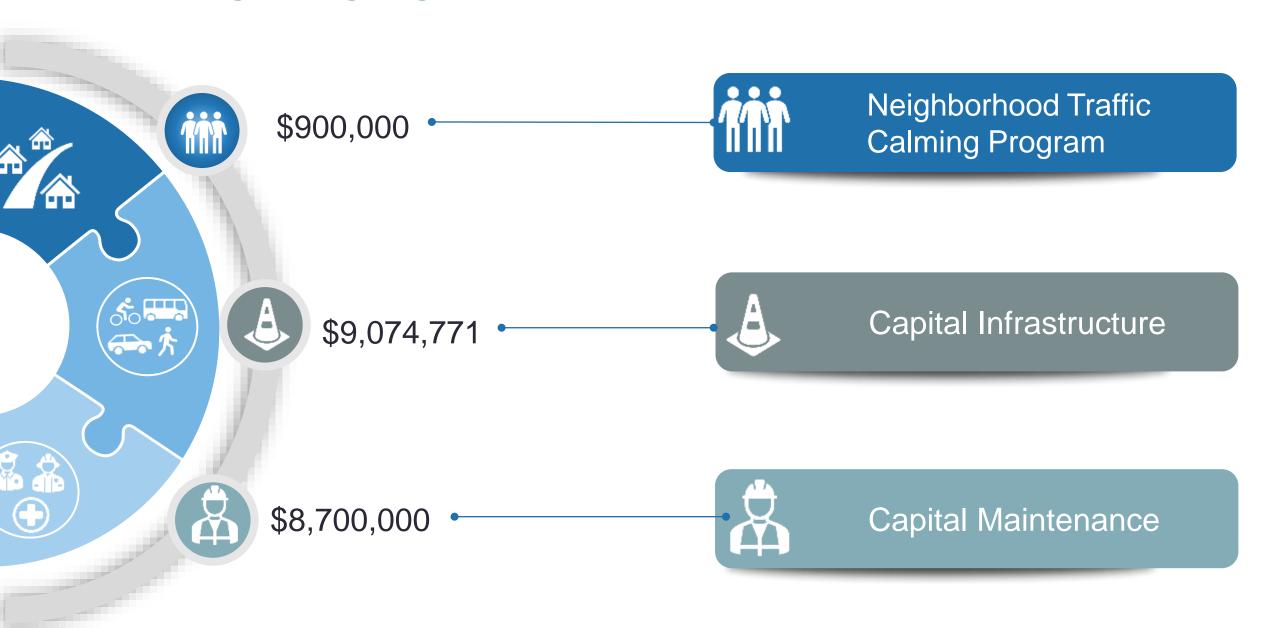
Allowable Uses

Maximum tax rate = \$30

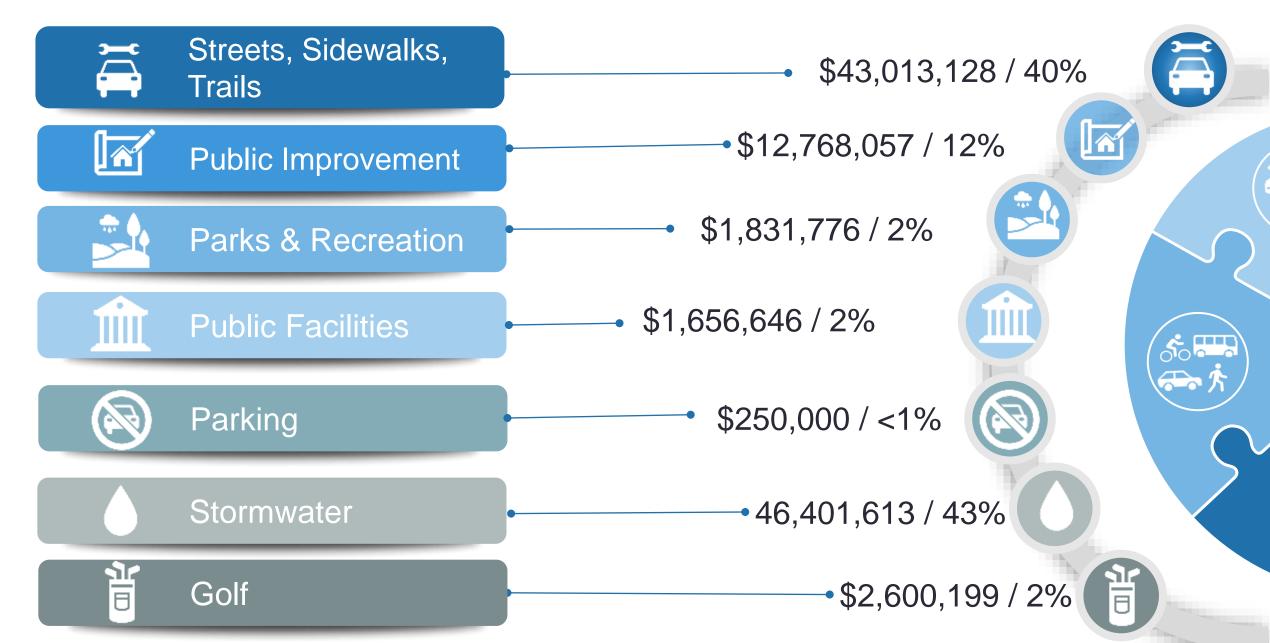
- \$5 = General Purpose (current)
- \$20 = Transportation
- \$5 = Transit (does not apply to city)




FY25 Budget Highlights: Multi-Modal Transportation Network



Total CIP Allocation FY25-FY29: \$108.5M



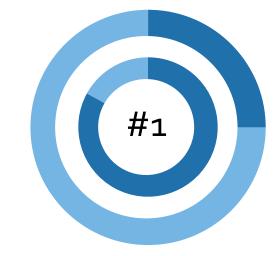


2023 City Community Survey

Top 2 Overall Importance-Satisfaction Analysis

Traffic Flow Management

60% Most Important 17% Satisfaction



Maintenance of Street & Sidewalks


54% Most Important34% Satisfaction



FY25 Budget Highlights: Affordable Community of Neighborhoods

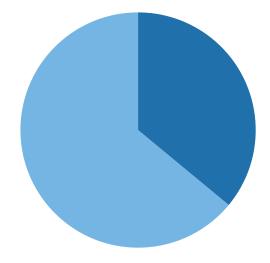


Affordable Housing Programs	FY22		FY23		FY24		FY25	
Dedicated 1 Cent Property Tax		No	Yes		Yes		Yes	
	\$	-	\$	2,150,103	\$	2,250,579	\$	2,298,241
Joint Ad Hoc Committee	\$	-	\$	· · · · · · · · · · · · · · · · · · ·	\$	-	\$	-
CDBG Admin	\$	118,180	\$	188,185	\$	422,147	\$	576,498
Owner Occupied Rehab Loans	\$	507,852	\$	400,000	\$	-	\$	-
Home Ownership Program	\$	957,000	\$	1	\$	124,146	\$	-
Gap Financing			\$	1,561,918	\$	1,554,286	\$	1,521,743
Healthy Homes Program			\$	1	\$	150,000	\$	200,000
GF One-Time Fund Balance	\$3	3,500,000	\$	1,500,000	\$	-	\$	-
TOTAL	\$5	5,083,032	\$	3,650,103	\$	2,250,579	\$	2,298,241



Availability of Affordable Housing

36% Most Important



3rd Most Important Challenge



1st Growth & Development



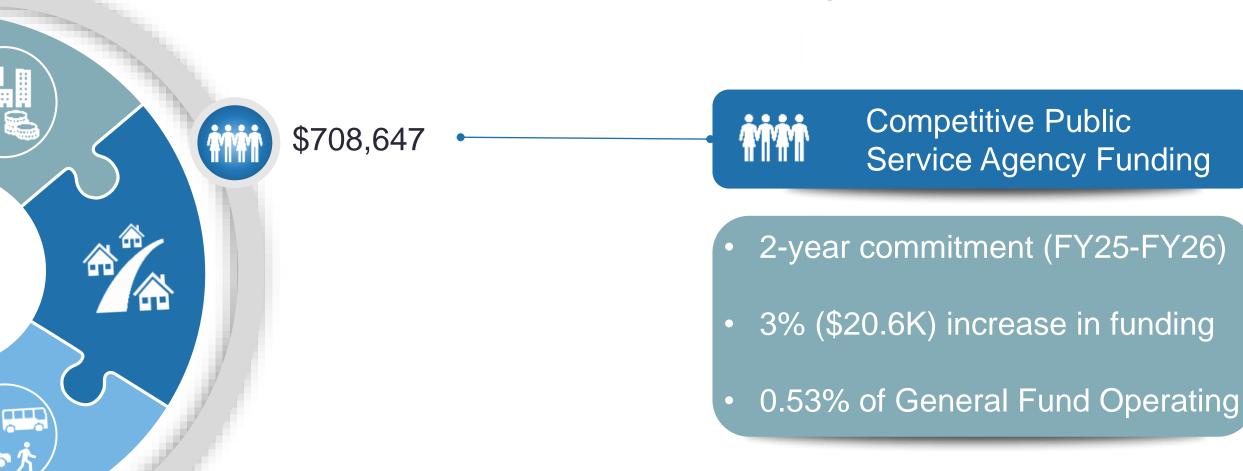
2nd Traffic Congestion



3rd Availability of affordable housing

2023 City Community Survey

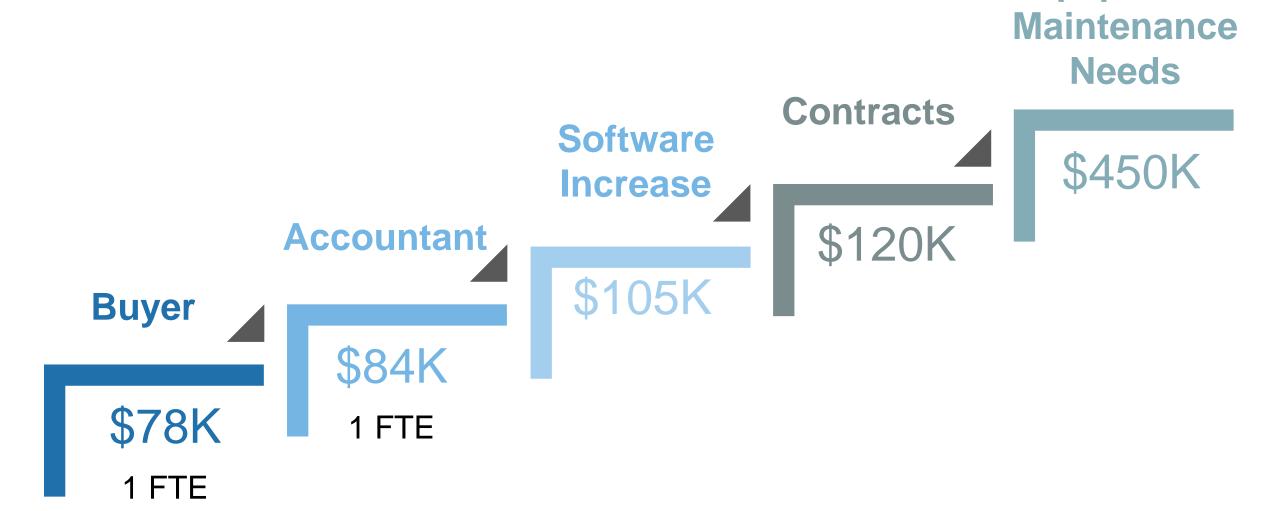
FY25 Budget Highlights: Affordable Community of Neighborhoods



Page 77 of Recommended Budget

FY25 Recommended Highlights: Department Business Plan

Equipment /



Enterprise Funds

Assumptions and Forecasts







Preliminary Requests:

Parking

Funding

\$11.2M; ↑ 31%

Contract Increases



Credit Card Fee ↑

New Locations



- Surface Lots
 Skyline Center

Contract Adjustment



Reimbursable for FY25

Transfers

- \$2M one-time transfer to Debt Services
 - \$250K transfer to GF

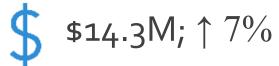
Fee Adjustment



• 3rd year of 3-year plan



Funding



Fleet



Road Tractor Replacement plan

Compensations



Career Progression for key positions

Nutrient Management



Greenfield Lake

Certification



Heavy Equipment certification

Fee Adjustment



1% increase to ERU per financial model



Preliminary Requests:...

Stormwater





Preliminary Requests:

Recycling & Trash

Funding

\$ \$12.5M; \(\gamma\) 1.4%

ASL Implementation



- Cart Inventory ↑
- Marketing

Fee Adjustment



None Recommended

Disposal Fees



- Recycling: Flat @\$48 per ton
- Refuse: ↑ \$52 to \$54 per ton
- Yard Waste: Flat @\$24.19 per ton



Funding

\$ \$3.6M; \(\gamma\) 66%

Contract Increases



- Credit Card Fee ↑
- Maintenance/Service

Transfers



- CIP Projects
 - Golf Irrigation
 - Golf Maintenance

Capital Maintenance



 Smaller Course Improvements

Fee Adjustment




- \$2 Green Fees
- Advisory Committee
 Supports

Preliminary Requests: ...

Golf

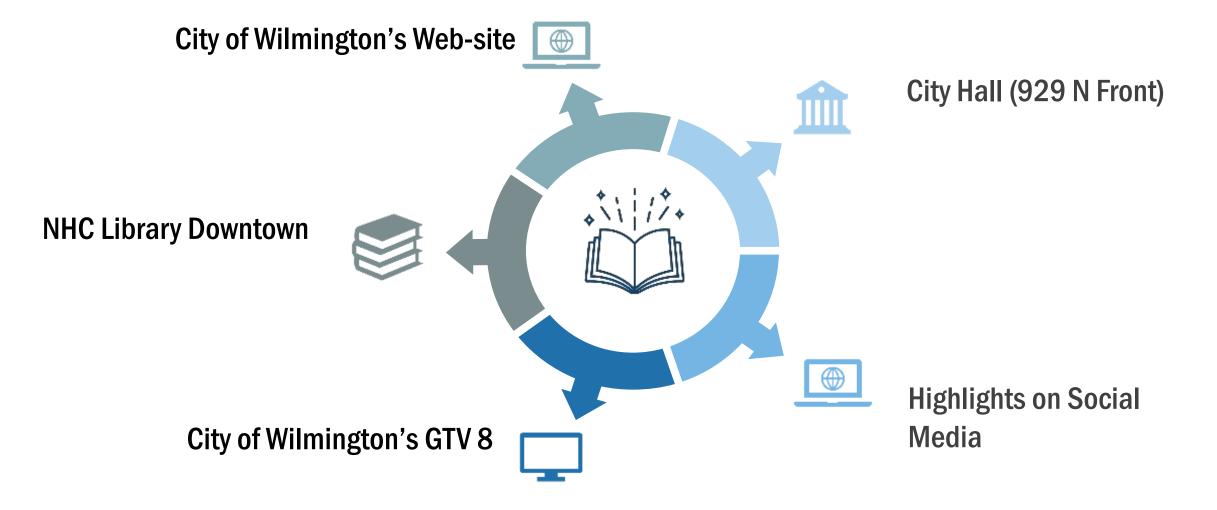


Next Steps





Budget Document Locations





Budget Development Schedule

Budget Public Hearing

Budget Adoption



May 21, 2024



June 4 & 18, 2024

May 7, 2024



City Manager's Recommended **Budget Presentation** May 2024



FY24 Council Budget Work-session



ThankYou

